

CONTENTS

| NRA Marksmanship Qualification Program | 2 |
|-----------------------------------------------------------------|----|
| NRA Recognition for Distinguished Expert | 3 |
| Pistol Qualification | 4 |
| Defensive Pistol I Qualification | 6 |
| Defensive Pistol II Qualification | 8 |
| Conventional Bullseye Pistol Qualification | 10 |
| Air Pistol Qualification | 12 |
| International Air Pistol Qualification | 14 |
| International Air Rifle Qualification | 16 |
| Rimfire Rifle Qualification | 18 |
| 4-Position Rifle Qualification | 20 |
| Air Rifle Qualification | 22 |
| Smallbore Qualification | 24 |
| High Power Rifle Qualification | 26 |
| High Power Sporting Rifle Qualification | 28 |
| F-Class Rifle Qualification | 29 |
| Tactical Rifle Qualification | 30 |
| America's Rifle Challenge Qualification | 32 |
| Basic Shotgun Qualification | 36 |
| Shotgun Qualification | 38 |
| International Trap/Enhanced Wobble Trap and International Skeet | 40 |
| Muzzle Loading Qualification | 42 |
| Multi-Gun Qualification | 46 |
| NRA JROTC Qualification Courses — Air Rifle | 48 |
| Explorer Service Handgun Qualification Program | 50 |
| Qualification Awards | 53 |
| Educational Materials and Resources | 55 |
| NRA Programs and Opportunities | 56 |
| Score Sheet | 60 |

NRA MARKSMANSHIP Qualification Program

The NRA Marksmanship Qualification Program is a skill development program. It has been the flagship of NRA's training development programs since 1903. The program can be administrated by parents, club leaders, coaches or instructors. Individuals who are not involved in an organized club can also participate in the program using the courses of fire as a development tool. Qualification shooting can be conducted on any appropriate range, even a home range where applicable and courses of fire are open to everyone—men, women, and youth.

From a young shooter's first BB gun to sophisticated air rifles, shotguns, muzzleloaders, pistols and rifles, the NRA Marksmanship Qualification Program offers shooters a self-paced training platform to develop their shooting skills. It's a drill. We set the standards and you meet the challenge! Progression is self-paced and scores are challenging but attainable. Performance is measured against established par scores and any participant who meets or exceeds those scores is entitled to the corresponding recognition awards for that rating.

Take your shooting skills to the next level and challenge yourself in the NRA Marksmanship Qualification Program today!

By the time a shooter completes the Distinguished Expert rating in rifle, pistol, shotgun and multi-gun, they have attained a proficiency level paralleling that of a competitively classified Sharpshooter.

Based on the honor system, participants acquire the large discipline patch at the onset of the program and, as each rating is earned, they are entitled to all of the corresponding awards for that rating. Each rating level has a skill rocker, medal, pin and certificates award that recognizes and highlights the achievement.

NRA BASIC COURSES

» People new to the shooting sports are recommended to attend an NRA Basic Firearms Course. The NRA basic classes are fun, informative, and provide a good foundation of knowledge that can be applied to shooting activities in this guide book. To find an NRA Basic Course in your area please visit: www.nrainstructors.org

QUALIFICATION RULES AND GUIDELINES

- » Ratings <u>must</u> be earned in sequence from the beginning level. A record of the date when each rating was achieved and scores for each rating should be kept by the participant or their administrator.
- » Official NRA Rule Books: competitions.nra.org

SCORES

» In all cases, scores fired for qualification must be applied to the rating on which the shooter is currently working. Scores may not be held and used for higher ratings. In most cases, each skill level requires that you achieve a score a particular number of times to complete the level. However, they do not have to be fired consecutively or in the same session. Scores fired in practice sessions, leagues, or matches may all be applied toward qualification ratings.

DISTINGUISHED EXPERT RATING

» Witness Requirement

• All firing for the Distinguished Expert must be witnessed by a current NRA member. or an NRA Instructor or Coach. However, participants who fire scores in formal competition may use the tournament results bulletin from the required number of matches as validation. Shotgun shooters must save their shooting receipt and score record from each round to be counted. Participants may qualify for special Double and Triple Distinguished Expert ratings by completing the top rating in two or three of the disciplines of rifle, pistol and shotgun. NRA members who have completed all the lower ratings and the requirements for Distinguished Expert should contact the National Rifle Association for special recognition.

NRA RECOGNITION FOR DISTINGUISHED EXPERT

NRA Headquarters Recognition for Distinguished Expert is a member benefit providing Distinguished Experts with the Award packet free of charge and making them eligible for the rating of Double and Triple Distinguished.

The NRA provides national recognition for all members who reach this prestigious level of accomplishment provided they:

- » Have fired the required scores
- » Have acquired awards at the lower ratings
- » Provide a current NRA member ID number
- » Firing of the Distinguished Expert must be witnessed by an NRA member (with current ID or an NRA Instructor or coach (with current Id number)

NRA members who have completed all the lower ratings and the requirements for Distinguished Expert should complete the Distinguished Expert Recognition Report Form: **mqp.nra.org** and send it to the address provided on the form. NRA, ATTN: Marksmanship Coordinator, 11250 Waples Mill Rd., Fairfax, VA 22030. Please allow 60 days for processing.

Non-members can order the Distinguished Expert awards packet from our materials center as they did the lower level awards: materials.nrahq.org/ qualificationawards/distinguished-expert-packet.html

Awards

- » Skill level awards such as patches, certificates, pins and medals are available from the NRA material center for each qualification level that is earned. materials.nrahq.org
- » A record of date when each rating was achieved and the awards that were acquired should be kept by the participant or the program administrator.

Firearm Safety Rules

- » When firing for qualification ratings follow the NRA safe gun handling rules:
 - <u>ALWAYS</u> keep the gun pointed in a safe direction
 - <u>ALWAYS</u> keep your finger off the trigger until ready to shoot
 - <u>ALWAYS</u> keep the gun unloaded until ready to use

Eligibility

» Qualification Courses of fire are open to everyone men and women, adults and youth. NRA members or non-members.

Adaptive Participants

(Participants With Physical Disabilities)

» Persons with physical disabilities can make changes to positions to allow them ability to participate in the Marksmanship Qualification Program. For example if a participant who uses a wheelchair wants to shoot the Defensive Pistol II course of fire he/she may do so from the chair. By doing so that person is adjusting the position to meet their needs.

» For more information: Website: adaptiveshooting.nra.org Email: adaptiveshooting@nrahq.org Phone: 703.267.1491

Targets

- » Targets are available at sporting goods stores. If you cannot find them locally, contact one of the NRA's licensed manufacturers.
 - Alco Target Company, California (888) 258-4814
 - National Target Company, Maryland (800) 827-7060
 - U.S. Target Company, Michigan (800) 746-6836





PISTOL QUALIFICATION

In this course of fire you will develop accuracy, dexterity, precision and speed, the skill required for personal protection. An NRA Basic Pistol class will provide an excellent foundation of knowledge to build upon.

Pistols and Revolvers

Any semi-automatic pistol or revolver with any type of sights may be used. All calibers.

Sights

Any sights may be used.

Targets


Paper with 4 $\frac{1}{2}$ " circle drawn on it. (Hint, use an old CD to draw your circle). D-1 or D-2 Targets.

Timers


When time restrictions are specified, shooters should have another individual act as timekeeper, or play a recorded timing sequence with start/stop signals.

- » Pistol Qualification Patch
- » For complete qualification awards information, reference page 53.

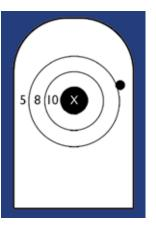
| RATING | POSITION | TARGET | DISTANCE | COURSE OF FIRE | |
|------------------------------------------------------------------------------------|------------------------|-------------------------------------------------------------------|---------------------------------------|----------------------------------------------------------------------------------------------------------------------------------------------------------------------------------------------------------------------------------------------------------------------------------------------------------------------------------|--------------------------------------------------------------------------------------------------------------------------------------|
| Pro-Marksman | 2-Handed Benchrest | Paper plates or paper disk (9- inch diameter) | 15 feet | Phase 1: 5 shots each at 10 targets. | Phase 2: 10 shots strong side and 10 shots weak side. All shots must be within the circle. |
| Marksman | 2-Handed Standing | Paper plates or paper disk (9- inch diameter) D-1 or D-2 | 15 feet D-2 15 Feet D-1 30 Feet | 10 shots strong side and 10 shots w each pair. All shots have to be 1" fro 4 times. Each pair has to be shot the to shoot all pairs on the same day. F | om the edge of the target. Repeat e same day but you do not need |
| Sharpshooter | 2-Handed Standing | D-2 or D-1 | D-2 (15 feet) or D-1 (30 feet) | 10 shots per target. 10 targets tota seconds and 5 shots weak side in 2 score of 100 you must achieve a sc targets and 65 or better on 5 target | 20 seconds. Out of a possible ore of 60 or better on five |
| Expert | Standing, Ready One | D-2 or D-1 | D-2 (15 feet) or D-1 (30 feet) | 5 shots strong side in 3 minutes ar weak side in 3 minutes and 5 shots the course twice, achieving a score course 3 more times, achieving a s | s in 10 seconds. You must shoot of 130 or better and shoot the |
| Distinguished Expert Must be *witnessed by NRA instructor or Member | Standing Ready | D-2 or D-1 | D-2 (15 feet) or D-1 (30 feet) | Conducted in 4 stages which must h to qualify. Stage 1: 5 shots strong side, 2-hand Stage 2: 5 shots strong side, 1-hand Stage 3: 5 shots weak side, 2-hand Stage 4: 5 shots weak side, 1-hand You must shoot the course 6 times h on the same day. Must achieve a mi and minimum score of 170 three tim | ded in 10 sec ded in 10 sec ed in 10 sec ed in 10 sec out these do not need to be shot nimum score of 145 three times |



Inside ½" margin on plate.



Inside $1\frac{1}{2}$ " margin on plate.





DEFENSIVE PISTOL I QUALIFICATION

Participants should complete the Pistol Qualification course prior to starting Defensive Pistol I. Defensive Pistol I Qualification is designed to complement Personal Protection in the Home Courses, while Defensive Pistol II is designed to complement Personal Protection Outside the Home. These two Qualification courses help participants become familiar with the pistol/revolver, and enhance their ability to react in any defensive situation that might arise. Participants should complete the Pistol Qualification course prior to starting Defensive Pistol I.

Pistols and Revolvers

Any semi-automatic pistol or revolver.

Sights

Any type of sights may be used.

Positions

All shooting will be done from the standing, two handed position. Each rating will have additional requirements. Participants will search and assess after firing each repetition. To search and assess, lower the firearm slightly to allow the eyes to shift slightly from side to side to scan the area, while not losing sight of the target.

Target, Distances and Score

 $D\mathchar`-1$ or equivalent at 21 feet with all shots scoring 8s or better.

Reference Material

NRA's Guide to Personal Protection in the Home

Awards

- » Pistol Qualification Patch
- » Defensive Pistol Rocker I
- » For complete qualification awards information, reference page 53.

Defensive Pistol I

| RATING | POSITION | TARGET | DISTANCE | COURSE OF FIRE | REPETITIONS |
|-------------------------|--------------------------------------|--------|----------|-----------------------------------------------------------------------------------------------------------------------------------------------------------------------------------------------------------------------------|-------------|
| Pro-Marksman | 2-Handed Standing | D-1 | 21 feet | Gun is unloaded on the bench. Safely pick up gun, load and shoot 5 shots in 30 seconds | 4 |
| Marksman | rksman 2-Handed D-1 Standing | | 21 feet | Gun is unloaded on the bench. Safely pick up gun, load and shoot 5 shots in 15 seconds. | 4 |
| Sharpshooter | 2-Handed Standing | D-1 | 21 feet | Gun is unloaded on the bench. Safely pick up gun, load and shoot 5 shots in 15 seconds. | 4 |
| Expert | 2-Handed Standing | D-1 | 21 feet | Gun is unloaded on the bench. Safely pick up gun, load and move to cover. Shoot 5 shots in 15 seconds on right side of cover. Reload new magazine, safely move to cover and shoot 5 shots from left side of cover. | 4 |
| Distinguished Expert | 2-Handed Kneeling and Standing | D-1 | 21 feet | Gun is unloaded on the bench. Safely pick up gun, load and move to cover and give verbal challenge. Shoot 5 shots kneeling and shots standing in 25 seconds. | 8 |

DEFENSIVE PISTOL II QUALIFICATION

Participants will search and assess after firing each repetition. To search and assess, lower the firearm slightly to allow the eyes to shift slightly from side to side to scan the area, while not losing sight of the target.

Pistols and Revolvers

And semi-automatic or revolver may be used.

Positions

All shooting will be done from the standing two-handed position. Each level will have additional requirements. Participants will search and assess after firing each repetition. To search and access, lower the firearm slightly to allow the eyes to shift slightly from side to side to scan the area, while not losing sight of the target.

Target, Distance and Score

D-1 or equivalent at 21 feet with all shots scoring 8s or better.

Reference Material

NRA's Guide to Personal Protection Outside the Home

- » Pistol Qualification Patch
- » Defensive Pistol Rocker II
- » For complete qualification awards information, reference page 53.



| RATING | POSITION | TARGET | DISTANCE | COURSE OF FIRE | REPETITIONS |
|-------------------------------------------------------------------------------------|-----------------------------------------|--------|----------|------------------------------------------------------------------------------------------------------------------------------------------------------------|-------------|
| Pro-Marksman | 2 Handed Standing | D-1 | 21 feet | Using the NRA method of drawing from a holster, draw from strong side holster and shoot 1 shot in 15 seconds. | 20 |
| Marksman | 2 Handed Standing | D-1 | 21 feet | Using the NRA method of drawing from a holster, draw from strong side holster and shoot 2 shots in 6 seconds. | 20 |
| Sharpshooter | 2 Handed Standing | D-1 | 21 feet | Using the NRA method of drawing from a holster, draw from strong side holster and shoot 3 shots in 10 seconds. | 10 |
| Expert | 2 Handed Standing | D-1 | 21 feet | Using the NRA method of drawing from a holster, execute a 90 degree right or left turn, then draw from the holster and shoot 2 shots in 9 seconds. | 10 |
| Distinguished Expert *Must be witnessed by NRA member or NRA instructor | 2 Handed Kneeling and Standing | D-1 | 21 feet | Using the NRA method of drawing from a holster, execute a 180 degree right or left turn, then draw from the holster and shoot 2 shots in 12 seconds. | 20 |

Drawing from a Holster

The NRA method of drawing from a holster uses the following steps:



1. ACCESS the gun



2. GRIP the gun. (finger off trigger)



 $3. \ \ \, \text{PULL the gun from the holster or holster purse}$



4. ROTATE the gun toward the target (finger may now go to the trigger)



5. JOIN the weak hand to the strong hand



6. EXTEND the gun toward the target



7. FIRE the gun



. LOWER and scan for additional threats



9. REHOLSTER (engage safety or decock and move finger straight along the side of the receiver)

CONVENTIONAL BULLSEYE PISTOL QUALIFICATION

Shot indoors or outdoors, these courses of fire emphasize the development of competition bullseye pistol shooting skills. The concentration skills required will be of great value if you decide to move on to action pistol shooting. While some shooters may prefer the course of fire that emphasizes stage (slow, timed, and rapid fire) skill development, you can shoot the course of fire that is right for you. Any semi-automatic pistol or revolver with metallic, telescopic or electronic sights as long as they don't project an image onto the target may be used.

Pistols and Revolvers

Any rimfire, centerfire revolver or semi-automatic pistol can be used

Sights

Metallic, telescopic, or electronic sights are permitted, with the exception of any sight that projects an image onto the target.

Position

The conventional "bullseye" pistol qualification is fired from the standing position using one hand, except for the first two ratings (Pro-Marksman and Marksman) where the benchrest or two-handed standing positions may be used.

Target and Distance Options

Any of the following targets and distance combinations may be used: TQ-6 slow fire target and TQ-7 timed and rapid fire target at 25 feet. B-2 slow fire target and B-3 timed and rapid fire target at 50 feet. B-16 slow fire target and B-8 timed and



rapid fire target at 25 yards. B-6 slow fire target at 50 yards, and B-8 timed and rapid fire target at 25 yards. B-4 target at 20 yards.

Time

Slow fire is 10 rounds fired in 10 minutes or less.

Timed Fire Timed Fire is 10 rounds fired in two fiveshot strings at 20 seconds per string.

Rapid fire is 10 rounds fired in two five-shot strings at 10 seconds per string

The aggregate course of fire is 30 shots that must be fired as a complete unit in the same session in order to qualify as a viable course of fire. Each qualifying course of fire must meet or exceed the minimum score or the complete aggregate must be refired.

As aggregate course of fire consists of a total of 30 shots fired as follows:

- » 10 shots slow fire (10 shots fired in 10 minutes)
- » 10 shots timed fire
 - (five shots fired in 20 seconds, two times)
- » 10 shots rapid fire
 - (five shots fired in 10 seconds, two times)


- » White Pistol Patch
- » For complete qualification awards information, reference page 53.

| RATING | NUMBER OF SHOTS | REQUIRED SLOW FIRE/SCORE (POSSIBLE SCORE) | REPETITIONS | REQUIRED TIMED FIRE/SCORE (POSSIBLE SCORE) | REPETITIONS | REQUIRED RAPID FIRE/SCORE (POSSIBLE SCORE) | REPETITIONS |
|-------------------------|-----------------------------------------------------------|------------------------------------------------------------------------------------------------------------------------------------------------------------------------|----------------------------|--------------------------------------------------------|---------------------|--------------------------------------------------------|-------------|
| Pro-Marksman | 10 | 40/100 | 5 times | | | | |
| Marksman | 10 | 50/100 | 5 times | | | | |
| Sharpshooter | 10 | 60/100 | 5 times | | | | |
| | 10 | 68/100 | 4 times | 58/100 | 3 times | | |
| | 10 | 72/100 | 4 times | 70/100 | 3 times | 50/100 | 3 times |
| | 10 | 76/100 | 4 times | 82/100 | 3 times | 70/100 | 4 times |
| | - | or Expert and Distinguished Expert ratings consist of a 30 shot aggregate. Each qualifying aggregate must meet red score or the complete aggregate must be refired. | | | | | |
| Expert | 30 Score: 250 or better. Five (5) aggregates are required | | | | | | |
| Distinguished Expert | 30 | Score: 269/300 pistol competiti | or better Ten(10) t ons | imes, or 258 or l | better in two (2) N | RA sanctioned | |

Coventional "Bullseye" Pistol – Aggregate Skill Course

| RATING | REQUIRED SCORE/POSSIBLE SCORE | REPETITIONS |
|----------------------|----------------------------------------------------------------------------------------------|-------------|
| Pro-Marksman | 125/300 | 2 times |
| Marksman | 175/300 | 2 times |
| Sharpshooter | 210/300 | 2 times |
| Expert | 250/300 | 2 times |
| Distinguished Expert | Score 269/300 or better 10 times, or 258 or better in two NRA sanctioned pistol competitions | |







AIR PISTOL QUALIFICATION

Progressive Position Pistol Shooting

This air pistol qualification course is designed to introduce shooters to the challenge of air pistol shooting by starting with the basic supported and standing supported positions then progressing to the international style position. The required number of shots in the course also increases in stages to help new shooters develop the strength and endurance necessary to complete a full course of fire.

Air Pistols

Any .177 caliber spring, pneumatic, or $\rm CO_{2}$ gas pistol or revolver may be used.

Target and Distance

The official B-40 target is used at 10 meters (approximately 33 feet).

- » Position Air Pistol Qualification Patch
- » For complete qualification awards information, reference page 53.

| RATING | POSITION | NUMBER OF Shots | REQUIRED SCORE/ POSSIBLE SCORE | REPETITIONS |
|-------------------------|-----------------------------------------------------------------------------------------------------------------------------------------------|--------------------|-----------------------------------|--------------|
| Pro-Marksman | Basic Supported Bench | 10 shots | 40/100 | 4 times |
| Marksman | Standing Supported | 20 shots | 100/200 | 4 times |
| Sharpshooter | Standing One-Handed International Style | 40 or 60 | 280/400 or 420/600 | 4 or 6 times |
| Expert | Standing One-Handed International Style | 40 or 60 | 316/400 or 474/600 | 4 or 6 times |
| Distinguished Expert | 40 or 60 shots, 348/400 or 522/ 600 or better 10 times, or 335/400 or 503/600 or better in 2 NRA sanctioned Air Pistol competitions. | | | |



Artificial support like this T-stand is allowed in the standing supported position.





INTERNATIONAL AIR PISTOL QUALIFICATION

This International Air Pistol Qualification Course is designed to introduce shooters to the challenge of air pistol beginning with the two-handed standing position then progressing to the one-handed standing International Air Pistol position. Air pistol events are for all ages and enjoyed by everyone at their home range and at the Olympic and Paralympic events.

Air Pistols

Any .177 caliber spring pneumatic, or CO_2 gas pistol or revolver may be used. Only open sights are permitted.

Sights

Only open sights are permitted.

Position

Except for the Pro-Marksman and Marksman rating, all shooting is done from the standing position using one hand; no support is allowed.


Two-Handed position: Shooter must shoot from a standing position, with the pistol held in both hands. No artificial support is allowed; and the shooter's arm must be fully extended, with sights at eye level. The shooter's non-firing hand may be used to provide support for the firing hand.

Targets and Distance

The official B-40 target is used at 10 meters (approximately 33 feet).

- » International Air Pistol Qualification Patch
- » For complete qualification awards information, reference page 53.

| RATING | POSITION | NUMBER OF Shots | REQUIRED SCORE / POSSIBLE SCORE | REPETITIONS |
|----------------------|---------------------------------------------------------------------------------------------------------------------------------------|--------------------|------------------------------------|--------------|
| Pro-Marksman | Standing two handed | 20 | 100/200 | 4 |
| Marksman | Standing two handed | 30 | 180/300 | 4 |
| Sharpshooter | Standing two handed | 40 | 299/400 | 6 |
| Expert | Standing two handed | 40 or 60 | 326/400 or 485/600 | 6 or 4 times |
| Distinguished Expert | 40 or 60 shots, 348/400 or 522/600 or better 10 times or 335/400/ or 503/600 or better in two NRA sanctioned Air Pistol competitions. | | | |





INTERNATIONAL AIR RIFLE QUALIFICATION

This course of fire introduces new shooters to the sport using the benchrest or prone-supported positions before progressing to the standing position. These positions are designed to help shooters reinforce the basic fundamentals during early stages of development.

Guidelines

NRA International Rifle Rules will apply.

Air Rifles

Any .177 caliber spring pneumatic, or $\rm CO_2$ gas air rifle may be used.

Sights

Any sights not containing a lens or system of lenses may be used. Telescopes are prohibited.

Position

Except for the Pro-Marksman and Marksman rating, all shooting is done from the standing position.

Shots Per Bullseye

The number of shots fired per bullseye is optional. Multiple shots may be fired at beginner ratings to conserve targets. (At advanced levels of competition, only one shot is fired at each bullseye).

Target and Distance

The AR-5 target is used at 10 meters (approximately 33 feet). Single, five, and 10 bullseye targets are available.

Awards

- » International Air Rifle Qualification Patch
- » For complete qualification awards information, reference page 53.

| RATING | POSITION | NUMBER OF Shots | REQUIRED SCORE/ POSSIBLE SCORE | REPETITIONS |
|----------------------------------------------------------------------------------------------------------------------------------------------------------|------------------------------------------|--------------------|-----------------------------------|----------------------|
| Pro-Marksman | Benchrest or prone-supported may be used | 10 shots | 70/100 | 4 times |
| Marksman | Prone | 20 shots | 100/200 | 4 times |
| | Standing | 40 shots | 240/400 | |
| Sharpshooter | Standing | 40 or 60 shots | 280/400 or 420/600 | 6 times or 4 times |
| Expert | Standing | 40 or 60 shots | 320/400 or 480/600 | 6 times or 4 times |
| Distinguished Expert40 or 60 shots, 365/400, 543/600 or better 10 times, or 360/40 sanctioned air rifle competitions. (See Witness Requirements, p | | | | or better in two NRA |

International Air Rifle

RIMFIRE RIFLE QUALIFICATION

- » Prone or Benchrest
- » Standing
- » 3-Position

Many shooters do not own a special target rifle, but thoroughly enjoy shooting over-the-counter, .22 field and sporting rifles. If you are one of these shooters, the NRA Rimfire Rifle Qualification Course is for you. Using your favorite field and sporting rifle, you can develop your marksmanship skills, progress through a series of ratings, and earn distinctive NRA Rimfire Rifle Qualification rating awards.

Guidelines

The rimfire rifle rules contained in the NRA Smallbore Rifle Rule book and listed under Light Rifle apply, except where specific exceptions are made.

Rifles

Any .22 or.17 HMR caliber rimfire rifle may be used. For the Standing and 3-Position course the rifle must weigh 12 pounds or less, including sights and slings. Schutzentype butt plates and palm rest may not be used.

Sights

Any sights may be used, including scopes.

Targets and Distance Options

A-32 target at 50 feet, two shots per bullseye. A-23/5 or A-31X target at 50 yards, five shot per bullseye.



Course of Fire Options

Shooters may qualify for rimfire rifle ratings using any one of the three courses of fire available: prone, benchrest, sall standing or 3 position (prone, standing and kneeling). Body and/or gun support may be used at the Pro-Marksman rating level.

- » Rimfire Rifle Qualification Patch
- » For complete qualification awards information, reference page 53.

| Rimfire Rifle Prone or Benchrest Course — 20 Shots | | | | |
|----------------------------------------------------|-------------|-------------------------------------------------|--|--|
| RATING | REPETITIONS | MINIMUM SCORES PER COURSE/ POSSIBLE SCORE | | |
| Pro-Marksman | 2 | 100/200 | | |
| Marksman | 2 | 150/200 | | |

| Marksman | 2 | 150/200 |
|----------------------|---------------------------------------------------------------------------------------|---------|
| Sharpshooter | 4 | 160/200 |
| Expert | 6 | 180/200 |
| Distinguished Expert | 191/200 or better 10 times. Or 191/200 four times at a Rimfire Rifle NRA Postal match | |

Rimfire Rifle Standing Course — 10 Shots

| RATING | REPETITIONS | MINIMUM SCORE PER COURSE/ POSSIBLE SCORE | |
|----------------------|---------------------------------------------------------------------------------|------------------------------------------|--|
| Pro-Marksman | 4 | 40/100 | |
| Marksman | 6 | 55/100 | |
| Sharpshooter | 12 | 65/100 | |
| Expert | 14 80/100 | | |
| Distinguished Expert | 91/100 or better 10 ties, or 91/100 4 times at a Rimfire Rifle NRA Postal match | | |

Rimfire Rifle 3-Postion Course — 10 Shots Each Position

| RATING | REPETITIONS | MINIMUM SCORE PER COURSE/ POSSIBLE SCORE |
|----------------------|-------------------|----------------------------------------------------------------|
| Pro-Marksman | 2 | 135/300 |
| Marksman | 2 | 150/300 |
| Sharpshooter | 3 | 215/300 |
| Expert | 4 | 255/300 |
| Distinguished Expert | 275/300 or better | 5 ties, or 275/300 2 times at a Rimfire Rifle NRA Postal match |



4-POSITION RIFLE QUALIFICATION



» Smallbore

Indoors or outdoors, the 4 position qualification course may be used by BB gun shooters and smallbore rifle shooters alike! These courses of fire are the perfect way for beginners or parents to introduce their children to the practices and challenges of rifle shooting.

BB Gun Requirements

Only smoothbore, spring-type air guns may be used. NRA 5-Meter BB Gun Rules apply.

BB Gun Sights

Telescopic sights are not allowed.

BB Gun Positions

For the 4-Position Stage Skill Course of fire, there are five positions to choose from for the Pro-Marksman through Sharpshooter ratings. These positions are prone, sitting, kneeling, standing and benchrest. You may use any of the 5 positions for those ratings only.

BB Gun Ammunition

Lead or steel ball BBs

Target and Distance Options

TQ-40 targets may be used at a distance of five meters (approximately 16.5 feet) for Pro-Marksman and Marksman levels only. The AR-4 target may be used at all levels.



Smallbore Rifle Requirements

Any .22 rimfire or .17 HMR rifle may be used.

Smallbore Rifle Sights

No telescopic sights are allowed.

Targets and Distance Option

Use either A-17 or TQ-1 targets at a distance of 50 feet; or A-23 target at 50 yards. For Pro-Marksman through Expert ratings 10 bullseyes (set of concentric scoring ring) must be fired for each rating. Each bulleye must contain five shots and the total score for the five shots must meet or exceed the required score. The 10 bulleyes do not have to be fired consecutively or in the same session. (Option: the number of shots per bullseye may be reduced if scoring becomes difficult. Example: three shots on one bullseye and two shots on another.)

Smallbore Ammunition

.22 rimfire (short, long, long rifle) or .17 HMR

- » Rifle Qualification Patch
- » For complete qualification awards information, reference page 53.

4-Position Stage Skill Course

| RATING | POSITION | SHOTS PER BULL | NUMBER OF BULLSEYES | MINIMUM SCORE PER BULL |
|----------------------|--------------------------------------------------------|------------------------------------------------------|------------------------------------------------------------------------------------------------------------------------------------------------|------------------------------------------------------------------|
| Pro-Marksman | Any of the positions | 5 | 10 | 20 |
| Marksman | Any of the positions | 5 | 10 | 30 |
| Sharpshooter | Any of the positions | 5 | 10 | 35 |
| | Prone and sitting | 5 | 10 each position | 40 each position |
| | Kneeling | 5 | 10 | 40 |
| | Standing | 5 | 10 | 35 |
| Expert | Standing | 5 | 10 | 40 |
| Distinguished Expert | position. Two shots are find bullseye in the string mu | red on each bullseye. Ea st meet or exceed the re | isting of five bullseye in each si ach five-bull string must be fire equired score or the entire string in two NRA sanctioned 4-posit | d as a complete unit and each g must be refired. You may also |
| | Prone | 2 | 10 | 18 |
| | Sitting | 2 | 10 | 18 |
| | Kneeling | 2 | 10 | 16 |
| | Standing | 2 | 10 | 16 |

4-Position Aggregate Course — 10 Shots Each Position

| RATING | REQUIRED SCORE/ POSSIBLE SCORE | REPETITIONS |
|----------------------|--------------------------------|-------------|
| Pro-Marksman | 184/400 | 2 times |
| Marksman | 240/400 | 2 times |
| Sharpshooter | 270/400 | 2 times |
| Expert | 316/400 | 2 times |
| Distinguished Expert | 356/400 | 2 times |



AIR RIFLE QUALIFICATION

» Sporter and Precision Air Rifle Shooting

These air rifle qualification courses are designed to introduce shooters to the challenges of 3-position air rifle shooting by starting with the basic sporter air rifles, progressing into the precision air rifles and then to the international-style air rifle courses of fire. The required numbers of shots in the courses also increase in stages to help new shooters develop the strength and endurance necessary to complete a full course of fire.

Guidelines

NRA Air Rifle Rules apply unless otherwise noted. Metallic sights only, no telescopic sights are allowed.

Target and Distance

The air rifle courses are fired at 10 meters (approximately 33 feet) using the NRA official AR-5/10 target. The target contains 10 record bullseyes. One record shot per bullseye, unlimited shots may be fired at center sighting shot bullseyes.

Air Rifles

Must meet specification in paragraph 3.2 of the NRA Sport Position Air Rifle Rules or paragraph 3.1 of the NRA Precision Position Air Rifle Rules.



Metallic only. Telescopic sights are not allowed. See Rule 3.7.1 for sporter and Rule 3.7 for precision.



- » Air Rifle Qualification Patch
- » For complete qualification awards information, reference page 53.

| RATING | POSITION | NUMBER OF SHOTS | REQUIRED SPORTER SCORE/POSSIBLE | REQUIRED PRECISION SCORE/POSSIBLE SCORE | REPETITIONS |
|-------------------------|------------------------------------------------------------------------------------------------------------|----------------------|------------------------------------------------------------|----------------------------------------------------------------|----------------|
| Pro-Marksman | Benchrest or supported prone may be used. (Both rifle and body supports are allowed.) | 5 per target | 15/50 | 20/50 | 8 times |
| Marksman | Prone | 5 per target | 30/50 | 35/50 | 5 times |
| | Standing | 5 per target | 10/50 | 11/50 | 5 times |
| Sharpshooter | Kneeling | 5 per target | 12/50 | 15/50 | 5 times |
| | Prone | 1 per bull/ 10 bulls | 70/100 | 80/100 | 3 times |
| | Standing | 1 per bull/ 10 bulls | 40/100 | 50/100 | 3 times |
| | Kneeling | 1 per bull/ 10 bulls | 50/100 | 60/100 | 3 times |
| Expert | 30-shot aggregate (3x10 – 10 shots each position) or 60-shot aggregate (3x20-20 shots in each position) | | | 220/300 or 450/600 230/300 or 470/600 240/300 or 490/600 | 3 times |
| Distinguished Expert | | - |) or better 8 times; precisio postal or 2 NRA sanctione | on scores 520/600 or better 8 ti d matches. | mes or 60-shot |





SMALLBORE QUALIFICATION

- » Smallbore Rifle 3-Position
- » Small bore Rifle Prone

In the Smallbore Qualification Courses, shooters develop smallbore rifle, 3-position and prone shooting skills. The prone qualification program is designed to develop prone skills, first indoors at 50 feet, and then outdoors at 100 yards. The prone course culminates by having the shooter fire a Dewar Course (50 yards and 100 yards) to earn Expert and Distinguished Expert ratings. The Dewar Course is the same course of fire that is used at the NRA National Smallbore Championships held at Camp Perry.

Guidelines

NRA Smallbore Rifle Rules apply to the Smallbore courses except when noted.

Smallbore Rifle

Any .22 caliber rimfire rifle may be used.



Iron sights as specified in the NRA Rule Book may be used.

Positions

All prone or 3-position (a combination of prone, standing and kneeling) are used.

Targets and Distances

- » (Smallbore Rifle 3-Position) A-17 or A 36 NRA-USAS 50 target at 50 feet, A-23 at 50 yards, A-25 target at 100 yards.
- » (Smallbore Rifle Prone Course) NRA-USAS 50 target at 50 feet, A-23 and A-27 targets at 50 yards, and A-25 target at 100 yards.





- » American Rifleman Qualification Patch
- » For complete qualification awards information, reference page 53.

Smallbore 3-Position Aggregate Course — 10 Shots Each Position

| RATINGS | REQUIRED SCORE/ POSSIBLE SCORE | REPETITIONS |
|----------------------|-------------------------------------------------------------------|-------------|
| Pro-Marksman | 120/300 | 2 times |
| Marksman | 170/300 | 4 times |
| Sharpshooter | 220/300 | 6 times |
| Expert | 250/300 | 8 times |
| Distinguished Expert | 273 or better 10 times or 273 4 times at a 3-Position NRA Postal. | |

Smallbore 3-Position Stage Skill Course

| RATINGS | POSITION | SHOTS PER BULLSEYE | MINIMUM SCORE PER BULLSEYE/ POSSIBLE SCORE | REPETITIONS |
|----------------------|----------------------------------------------------------------------------------------------|--------------------------------------------|----------------------------------------------------------------|----------------------------|
| Pro-Marksman | Prone | 5 | 20/50 | 10 times |
| Marksman | Prone | 5 | 25/50 | 10 times |
| Sharpshooter | Kneeling | 5 | 15/50 | 10 times |
| | Prone | 1 per Bullseye/10 bulls | 75/100 | 3 times |
| | Standing | 1 per Bullseye/10 bulls | 40/100 | 3 times |
| | Kneeling | 1 per Bullseye/10 bulls | 50/100 | 3 times |
| Expert | 30-shot aggregate (10 shots each position) or 60- shot aggregate (20 shots each position) | | 230/300 or 460/600 240/300 or 248/600 250/300 or 500/600 | 1 time 1 time 1 time |
| Distinguished Expert | 60- or 120-shot aggreg | gate 540/600, 1080/1200 or better 10 times | s, or 60 or 120-shot aggregate 4 times at 3-position NF | RA Postal. |

Smallbore Rifle Prone Course

| RATING | DISTANCE | TARGET | SHOTS PER Bullseye | MINIMUM SCORE PER BULLSEYE/ POSSIBLE SCORE | REPETITIONS |
|----------------------|---------------|-------------------------|-----------------------|--------------------------------------------------|------------------------------------|
| Pro-Marksman | 50 feet | NRA-USAS 50 | 1 | 40/100 | 10 times |
| Marksman | 50 feet | NRA-USAS 50 | 1 | 55/100 | 10 times |
| Sharpshooter | 50 feet | NRA-USAS 50 | 1 | 70/100 | 10 times |
| | 50 yards | A-23 | 5 | 140/200 | 5 times |
| | 50 yards | A-23 | 5 | 180/200 | 5 times |
| | 50 yards | A-27 | 5 | 165/200 | 5 times |
| | 100 yards | A-27 | 5 | 175/200 | 5 times |
| | 100 yards | A-25 | 10 | 170/200 | 5 times |
| | 200 yards | A-25 | 10 | 180/200 | 5 times |
| | Dewar 20 sho | ots at 50 yards A-23 ta | arget (5 per bull) | and 20 shots at 100 yar | ds A-25 target (10 Shots per bull) |
| | | Dewar | | 370/400 | 5 times |
| Expert | | Dewar | | 376/400 | 5 times |
| Distinguished Expert | 40 Shot Aggre | egate — 385/400-10 | times or 2 times | in Dewar Competition (i | ron sights only) |

HIGH POWER RIFLE QUALIFICATION

- » 50 Yards
- » 200 Yards
- » 300 Yards
- » 600 Yards

High power rifle enthusiasts can now develop the shooting skill that lead to success in matches and tournaments with the aggregate competition course of fire. High power rifle shooting is the most popular event at NRA National Matches. The aggregate competition course helps develop target shooting skill using a 50-, 80-, or 100-shot course of fire. If hunting is an interest and the participant wishes to build field shooting skills, the sporting rifle event provides a course of fire using both the supported and standing positions. Scores fired on a home range, local club or in a league or tournament can all be applied toward the rating requirements in either high power qualification program.

Guidelines

NRA High Power Rules apply.

Aggregate Competition Course

NRA High Power Rules apply.

Equipment

A sling may be used in all positions except standing. Hook butt plates and palm rests are not permitted.

Rifles

Any U.S. military service rifle or centerfire rifle with metallic sights and a 10-, 20- or 30-round magazine may be used.

Ammunition

Any ammunition except tracer and incendiary ammunition is permitted. However, it is your responsibility to identify and follow all the rules of the range on which you are firing. Some ranges restrict the use of armor piercing ammunition as well.

Targets

On a 100-yard range: use SR-1 targets to simulate 200 yards, SR-21 targets to simulate 300 yards, and MR-31 targets to simulate 600 yards.

On a 200-yard range: use SR target at 200 yards, SR-42 targets to simulate 300 yards, and MR-52 to simulate 600 yards.

On a 300 yard range: use the SR target at 200 yards, SR-3 targets at 300 yards, and MR-63 to simulate 600 yards.

On a 600-yard range: use the SR targets at 200 yards, SR-3 targets at 300 yards, and MR-1 targets at 600 yards.

Firing Procedures

Qualification ratings may be earned by firing any one (50-, 80-, or 100-shot) course. All four stages must be completed in the same session to count as one completed course of fire. Since score requirements are in percentages, different shot courses (50/80/100) may be used for each level.

The same safety precautions required in tournament shooting apply to qualification shooting. In the slowfire stage, all rifles are loaded with only one cartridge at a time. In rapid-fire, shooters using service rifles first load and fire two cartridges, the reload and fire eight cartridges to complete the 10-shot string within the specific time limit. Shooters using other centerfire rifles initially load and fire five, then reload and fire another five cartridges.

| | | | | | NUMBER | OF STAGES | |
|-------|------------------------|---------------------------|---------------|--------------------|-------------------|-------------------|--------------------|
| STAGE | POSITION | TIME | DISTANCE | NUMBER OF SHOTS | 50-SHOT Course | 80-SHOT Course | 100-SHOT Course |
| 1 | Standing | Slow Fire: 10 minutes | 200 yds | 10 | 1 | 2 | 2 |
| 2 | Sitting or Kneeling | Rapid Fire: 60 seconds | 200 yards | 10 | 1 | 2 | 2 |
| 3 | Prone | Rapid Fire: 70 seconds | 300 yards | 10 | 1 | 2 | 2 |
| 4 | Prone | Slow Fire: 20 seconds | 500/600 yards | 20 | 1 | 1 | 2 |

High Power Rifle — Aggregate Competition Course

Any 50-, 80-, Or 100-shot competition course of fire may be used.

| RATINGS | REQUIRED PERCENTAGE | REPETITIONS |
|----------------------|----------------------------------------------------------------------------------------|-------------|
| Pro-Marksman | 40% or better | 2 time |
| Marksman | 55% or better | 2 times |
| Sharpshooter | 70% or better | 3 times |
| Expert | 80% or better | 3 times |
| Distinguished Expert | 88% or better 10 times, or 84% or better in two NRA sanctioned high power competitions | |





HIGH POWER SPORTING RIFLE QUALIFICATION

Guidelines

The Sporting Rifle course of fire is governed by the rules listed in this booklet.



Any safe centerfire rifle weighing less than 9.5 pounds, including detachable magazines and sights, but excluding sling, may be used. Telescopic sights are permitted.

Equipment

Any equipment that is considered usual and customary for field use, such as coats with light padding at the shoulder/elbow and unpadded gloves, may be used. Special jackets, gloves, slings, set triggers, hooked butt plates, palm rests and other devices associated with formal competition shooting are prohibited.



Positions

Rest Position: Arms and elbows may be rested against the shooter's knees, or on the ground, bench, table, sandbag or other object to assist in holding the rifle steady. The forward hand must grasp the forestock of the rifle ahead of the trigger guard.

Standing Position: Shooters stand erect on both feet. The rifle is supported only by the hands and the shoulder. The forward hand must grasp the forestock of the rifle, ahead of the trigger guard. The rifle butt must be against the front of the shoulder.

| STAGE POSITION TIM | POSITION | TIME DISTANCE | DISTANCE | NUMBER | NUMBER OF STAGES | | |
|--------------------|------------------------|---------------------------|------------------|-------------------|-------------------|--------------------|---|
| | | | OF SHOTS | 50-SHOT Course | 80-SHOT Course | 100-SHOT Course | |
| 1 | Standing | Slow Fire: 10 Minutes | 200 Yards | 10 | 1 | 2 | 2 |
| 2 | Sitting or Kneeling | Rapid Fire: 60 Seconds | 200 Yards | 10 | 1 | 2 | 2 |
| 3 | Prone | Rapid Fire: 70 Seconds | 300 Yards | 10 | 1 | 2 | 2 |
| 4 | Prone | Slow Fire: 20 Seconds | 500/600 Yards | 20 | 1 | 1 | 2 |

F-CLASS RIFLE QUALIFICATION

NRA High Power Rifle Rules apply.

Rifles

Any centerfire rifle in accordance with NRA F-Class Rule 3.4

Ammunition

Any ammunition except tracer and incendiary ammunition is permitted.

Rifle Rests

Rest should conform to NRA F-Class Rule 3.4.1.

RATING POSITION DISTANCE NUMBER OF **REQUIRED SCORE/** REPEAT **POSSIBLE SCORE** SHOTS Pro- Marksman Prone 100-yards 5 shots 25/50 5 times Marksman Prone 200-yards 5 shots 30/50 5 times 25/50 Sharpshooter Prone 300-yards 5 shots 5 times 65/100 Prone 300-yards 10 shots 5 times 10 shots 65/100 Prone 500-yards 5 times 70/100 Prone 600-yards 10 shots 5 times 60/100 Prone 1000-yards 10 shots 5 times The course of fire for Expert and Distinguished Expert ratings consists of a 45- or 60-shot aggregate. Each qualifying aggregate

must meet or exceed the required score of the complete aggregate must be refired. Mid-range aggregate is 15 or 20 shots at 300, 500 and 600 yards fired on one day. Long-range aggregate is 15 or 20 shots at 800, 900 and 1,000 yards fired on one day.

| Expert | Obtain 82% in a mid-range or long-range | 369/450 or 492/600 | 4 times |
|----------------------|---------------------------------------------------------------------------------------------------------------------------------------|--------------------|-----------------------------------------------------------------------------------------|
| | tournament, 45- or 60-shot competition | | |
| Distinguished Expert | Obtain 91.5% or better in an NRA sanctioned F-Class Competition; mid-range or long-range competition tournament 45- or 60-shot. | 411/450 or 549/600 | 10 aggregates Either mid or long-range; or 5 NRA sanctioned F-Class competitions. |

Targets

On a 100-yard range: use MR-31 targets to simulate 300 yards. On a 200-yard range: use MR-52 targets to simulate 300 yards. On a 300-yard range: use MR-63 with MR63FC target.

On a 500-yard range: use MR-65 with MR-65FC target. On a 600-yard range: use MR-1 with MR-1FC target. On a 1000-yard range: use LR with LRFC target.

Firing Procedures

The same safety precautions required in tournament shooting apple to qualification shooting. All rifles in F-Class marksmanship are loaded with only one cartridge at a time.

TACTICAL RIFLE QUALIFICATION

This qualification program will introduce you to the action shooting sports using modern, general purpose semi-automatic rifles. You can develop some of the skills necessary to participate in action shooting events such as the NRA America's Rifle Match and 3-Gun Matches. You will learn how to safely fire your rifle at multiple targets while moving from various shooting positions. The requirements in the ratings increase in stages to help new shooters develop the strength and endurance necessary to complete a full course of fire.

Guideline

Unless otherwise stated, the following guidelines apply.

Rifles

Smallbore rifles include .17HMR and .22 LRs. High Power rifles to include .223, .308 and 7.62x39.

Sights

Field grade flip-up or fixed sights, non-magnified, magnified, electronic or optical sights.

Other Equipment

A sling and two magazines capable of holding not less than ten rounds each.

Position

Three shooting positions are used: standing, kneeling and prone. All strings of fire begin from the standing low ready position.



Target and Distance

NRA NDM 5- 120 at 7, 15 and 30 yards. Paper plates 9" diameter may be used and marked with the colors; set up in sequence to match the target. NRA D-1 or other silhouette targets at 60 and 100 yards.

Scoring

All scores are either a hit or a miss. To be counted as a hit, you must hit within the tombstone on each target. If using paper plates, to be counted as a hit the shot must be inside a $1 \frac{1}{2}$ " margin from the edge of the plate.







| RATING | POSITION | TARGET | DISTANCE | NUMBER OF SHOTS | SCORE/POSSIBLE |
|-------------------------|------------------------------------------------------------------------------------------------------------------------------------|-----------------------------------------------------------------|----------------------------------------|------------------------------------------------------------------------------------------------------------------------------------------------------------------------------|----------------|
| Pro-Marksman | Standing | Two 8 ½" paper plates vertically spaced | 15 yards | 10 Shots, upper target | 5/10 |
| | Prone 10" apart 15 yards 5 shots at lower target Standing Two 8 ½" paper plates vertically spaced 15 yards 10 shots 5 per target | | 5 shots at lower target | 3/5 | |
| Marksman | Standing | Two 8 ½" paper plates vertically spaced 10" apart | 15 yards | 10 shots 5 per target | 7/10 |
| | Kneeling | Two 8 ½" paper plates vertically spaced 10" apart | 15 yards 5 shots at lower target | 5 shots at upper target | 3/5 |
| | Prone | | | 5 shots at lower target | 3/5 |
| Sharpshooter | Standing | Two pieces paper with 6" circle, vertically spaced 10" apart | 25 yards | 10 shots, 2 magazines of 5 rounds 5 shots upper target, reload 5 shots lower target | 7/10 |
| | Standing to Kneeling | Two pieces paper with 6" circle, vertically spaced 10" apart | 25 yards | 10 shots, 2 magazines of 5 rounds, 5 shots standing upper target, reload, 5 shots kneeling at lower target | 7/10 |
| | Prone | Two pieces paper with 6" circle, vertically spaced 10" apart | 25 yards | 5 shots total at lower target | 4/5 |
| Expert | Standing | Two pieces paper with 6" circle, vertically spaced 10" apart | 30 yards | 10 shots, 2 magazines of 5 rounds 3 shots lower target, 2 shots upper target reload, 3 shots lower target, two shots upper target. Time limit: 20 seconds | 6/10 |
| | Standing to kneeling to prone | Two pieces paper with 6" circle, vertically spaced 10" apart | 30 yards | 6 shots total — 2 shots standing at upper target, 2 shots kneeling at lower target, 2 shots prone at lower target. 15 sec. | 5/6 |
| | Kneeling to Prone | Two pieces paper with 6" circle, vertically spaced 10" apart | 30 yards | 10 Shots total — two magazines of 5 rounds, 5 shots lower target kneeling | 8/10 |
| Distinguished Expert | Standing | Two pieces paper with 6" circle, vertically spaced 10" apart | 30 yards | 6 shots total — 2 shots lower target, 1 shot upper target. Time limit 6 sec. | 5/6 |
| | Standing to Kneeling to prone | Two pieces paper with 6" circle, vertically spaced 10" apart | 30 yards | 15 shots total — 3 magazines of 5 rounds 5 shots standing at upper target reload 5 shots kneeling at lower target, reload 5 shots prone at lower target. 25 sec. | 13/15 |
| | Kneeling | Two pieces paper with 6" circle, vertically spaced 10" apart | 30 yards | 10 shots total — 2 magazines of 5 rounds, 5 shots lower target, reload 5 shots lower target, 10 sec. | 9/10 |



AMERICA'S RIFLE Challenge Qualification

This qualification program will introduce you to the action shooting sports using modern, general purpose semi-automatic rifles. You can develop some of the skills necessary to participate in action shooting events such as the NRA America's Rifle Match and 3-Gun Matches. You will learn how to safely fire your rifle at multiple targets while moving from various shooting positions. The requirements in the ratings increase in stages to help new shooters develop the strength and endurance necessary to complete a full course of fire.

Guideline

Unless otherwise stated, the following guidelines apply.

Rifles

Smallbore rifles to include .17 HMR and .22 LRs. High power rifles to include .223/5.56, .308, .300 BLK, and 7.62x39.

Sights

Field grade flip-up or fixed iron sights, non-magnified, magnified, electronic or optical sights.

Other Equipment

Three magazines capable of holding at least 10 rounds each. A sling may be used to assist is support of the rifle.

Position

Three shooting positions are used: standing, kneeling and prone. All strings of fire begin in the standing low ready position.

Target and Distance

8 ¹/₂" paper plates and paper targets with a 6" (printed or drawn) circle are used in this qualification. The distances are specified in the course of fire for each stage.




Scoring

All scores are either hit or miss on the target specified in each stage; and all shots fired within the allotted time specified in the course of fire. To be counted as a hit, you must hit the specified target where the inner edge of the shot breaks the outside, circular edge of the target.

- » America's Rifle Challenge Qualification Patch
- » For complete qualification awards information, reference page 53.

| RATING | POSITION | TARGET | DISTANCE | NUMBER OF SHOTS | REQUIRED SCORE/ POSSIBLE SCORE |
|--------------|----------|-----------------------------------------------------------|----------|-----------------------------------------|-----------------------------------|
| Pro-Marksman | Standing | Two 8 1/2" Paper plates spaced 10" apart vertically | 15 yards | 10 shots total — 5 shots each target | 5/10 |
| | Prone | 8 1/2" Paper plate | 15 yards | 5 Shots | 3/5 |
| Marksman | Standing | Two 8 1/2" Paper plates spaced 10" apart vertically | 15 yards | 10 shots total — 5 shots each target | 7/10 |
| | Kneeling | 8 1/2" Paper plates | 15 yards | 5 Shots | 3/5 |
| | Prone | 8 1/2" Paper plate | 15 yards | 5 Shots | 3/5 |

| Sharpshooter | Standing | Two 8 1/2" Paper plates spaced 10" apart vertically | 25 yards | 10 shots total — two magazines of 5 rounds. 5 shots upper target, reload, 5 shots lower target | 7/10 |
|-------------------------|-------------------------------------|-----------------------------------------------------------------------|----------|--------------------------------------------------------------------------------------------------------------------------------------------------------------------------------------------------------|-------|
| | Standing to kneeling | Two pieces of paper with 6" circle, vertically spaced 10" apart | 25 yards | 10 shots total — two magazines of 5 rounds. 5 shots standing at upper target, reload, 5 shots kneeling at lower target | 7/10 |
| | Prone | 8 1/2" Paper plate | 25 yards | 5 shots | 4/5 |
| Expert | Standing | Two pieces of paper with 6" circle, vertically spaced 10" apart | 30 yards | 10 shots total — two magazines of 5 rounds. 3 shots lower target, 2 shots upper target. Reload, 3 shots lower target, two shots upper target. Time Limit: 20 sec. | 8/10 |
| | Standing to kneeling to prone | Two pieces of paper with 6" circle, vertically spaced 10" apart | 30 yards | 10 shots total — 2 shots standing at upper target, 2 shots kneeling at lower target, 2 shots prone at lower target. Time Limit: 15 sec. | 8/10 |
| | Kneeling to prone | Two pieces of paper with 6" circle, vertically spaced 10" apart | 30 yards | 10 shots total — two magazines of 5 rounds. 5 shots lower target kneeling, reload, 5 shots lower target prone. Time Limit: 20 sec. | 8/10 |
| Distinguished Expert | Standing | Two pieces of paper with 6" circle, vertically spaced 10" apart | 30 yards | 6 shots total — 2 shots lower target, 1 shot upper target, 2 shots lower target, 1 shot upper target. Time Limit: 6 sec. | 5/6 |
| | Standing to kneeling to prone | Two pieces of paper with 6" circle, vertically spaced 10" apart | 30 yards | 15 shots total — three magazines of 5 rounds. 5 shots standing at upper target, reload, 5 shots kneeling at lower target, reload, 5 shots prone at lower target. Time Limit: 25 sec. | 13/15 |
| | Kneeling | Two pieces of paper with 6" circle, vertically spaced 10" apart | 30 yards | 10 shots total — two magazines of 5 rounds. 5 shots lower target, reload, 5 shots lower target. Time Limit: 10 sec. | 9/10 |



BASIC SHOTGUN QUALIFICATION

This shotgun qualification has been designed for those without convenient access to a formal trap, skeet or sporting clays range. It can be conducted by using a hand or mechanical "trap" anywhere a safe shot fall area can be obtained.

Guidelines

Unless otherwise stated, the following guidelines apply.

Shotgun

Any 12 gauge or smaller may be used. Different gauges and shotguns may be used for any round or rating.

Ammunition

Depending on the gauge shotgun will determine the ammunition size (12 gauge, 20 gauge, .28 gauge, .410...) No more than 1 1/8 ounce of 7 $\frac{1}{2}$, 8, or 9 shot.

Target Throwing Trap

Any portable machine which releases a clay target electronically. Hand throwers may also be used but used in a safe manner.

Trap Machine Location

At least 3 feet in front of the shooter.





Hand Thrower Location

Next to shooter.

Shooter Location

3 feet behind the trap machine. Shooters can move in a lateral distance left and right of the machine. Shooters can also increase their distance from the trap machine.

Trap Machine Operator Location

When releasing the targets, the trap operator must be behind the shooter for safety. When loading the trap, the shooter's shotgun must be unloaded and pointed in a safe direction with the finger off the trigger.

Shot Fall Area

Must be safe at least 300 yards in any direction that shotguns may be pointing when fired.

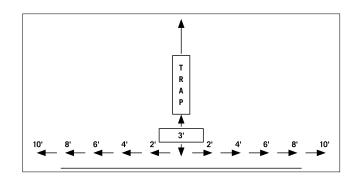
Course of Fire

Each round is 25 shots total. Shotguns must be loaded with only one shot shell for each target. Eye and ear protection must be worn by the shooter, trap operator and all spectators.

Basic Shotgun Qualification

Course of Fire

| RATING | REQUIRED SCORE | REPETITIONS |
|--------------|----------------|-------------|
| Pro-Marksman | 11 or more | 2 times |
| Marksman | 13 or more | 2 times |
| Sharpshooter | 17 or more | 3 times |
| Expert | 19 or more | 4 times |



Field layout.

Ratings

There is no Distinguished Expert level for this course. However, those who reach the Expert level may shoot the Expert and Distinguished Expert level in Trap, Skeet, or Sporting Clays according to the requirements shown in this booklet.

SHOTGUN QUALIFICATION

- » Trap
- » Skeet
- » Sporting Clays
- » 5-Stand™

The Trap, skeet, sporting clays and 5-Stand[™] courses of fire introduce the shooters to the complete sport from the very beginning. In this way, shooters can develop their skills at the same time they participate in club shoots, leagues and practice sessions. Any qualifying score fired in a club shoot, league or practice session can be applied to the qualification rating the shooter is currently working on. Whichever shotgun event is chosen, participants can improve their shotgun shooting skills with the proportioned and progressive challenges offered in the NRA Marksmanship Qualification shooting program.

Guidelines

Unless otherwise stated, the following rules apply. Trap–Amateur Trapshooting Association (ATA) Rules. To obtain Trap rules, call **(937) 898-4638** or go to **www.shootata.com**.

Skeet–National Skeet Shooting Association (NSSA) Rules. To obtain Skeet rules, call **(800) 877-5338** or go to **www.mynssa.com**.

Sporting Clays and 5-Stand–National Sporting Clays Association (NSCA) Rules apply. To obtain the NSCA Sporting Clays/5-Stand rules, call **(800) 877-5338** or go to **www.mynsca.com/pubs**.

Shotguns

Any shotgun, 12-gauge or smaller, may be used. Different gauges and different guns can be used for any round or rating.





Position

Shooters have the option of mounting the shotgun on the shoulder before calling for the target.

Ammunition

Any shotgun ammunition, factory or reloads, may be used. Be sure to check with the range or club for local ammunition restrictions. (Maximum 11/8 oz., No. $7\frac{1}{2}$ shot or less, or as specified in the rulebooks.)

Targets

Standard clay targets are used.

Round

In shotgun shooting the term "round" refers to a single series of 25 targets.

Awards

- » Shotgun Qualification Patch
- » For complete qualification awards information, reference page 53.

Trap or Skeet Course

| RATING | SCORE | REPETITIONS |
|----------------------|-------------------------------------------------------------------------------------------------|-------------------|
| Pro-Marksman | 11 or better out of 25 | 2 times |
| Marksman | 14 or better out of 25 | 2 times |
| Sharpshooter | 18 or better out of 25 | 3 times |
| Expert | 22 or better out of 25 | 3 times |
| Distinguished Expert | 24 or better out of 25 targets 10 times, or 95 or targets in two ATA or NSSA registered shoots. | better out of 100 |

Sporting Clays

| RATINGS | SCORES | REPETITIONS |
|----------------------|--------------------------------------------------------------------|-----------------------------|
| Pro-Marksman | 12 or better out of 50 | 2 times |
| Marksman | 17 or better out of 50 | 2 times |
| Sharpshooter | 25 or better out of 50 | 3 times |
| Expert | 52 or better out of 100 | 3 times |
| Distinguished Expert | 60 or better out of 100, 4 times, or 58 NSCA registered shoots. | or better out of 100 in two |

5 Stand[™]

| RATINGS | SCORES | REPETITIONS |
|----------------------|------------------------------------------------------------------|-------------------------------|
| Pro-Marksman | 10 or better out of 25 | 2 times |
| Marksman | 13 or better out of 25 | 2 times |
| Sharpshooter | 16 or better out of 25 | 3 times |
| Expert | 20 or better out of 25 | 3 times |
| Distinguished Expert | 23 or better out of 25, 4 times, or 8 NSCA registered shoots. | 8 or better out of 100 in two |







INTERNATIONAL TRAP/ENHANCED WOBBLE TRAP AND INTERNATIONAL SKEET

Rules

International Shooting Sports Federation (ISSF) rules apply. To obtain the ISSF International Trap and Skeet rules call: +49 89 544 355 0 or go to www.issf-sports.org or email munich@issf-sports.org or www.usashooting.org/7-events/usasrules.

Firearms

Any safe shotgun, 12 gauge or smaller, may be used. Different gauges can be used for any round or rating.

Ammunition

According to ISSF rules:

CASE LENGTH CANNOT EXCEED 70MM

- » Shot size cannot be larger than 24.5g
- » Pellets must not exceed 2.6mm in diameter
- » Pellets must be plated
- » Pellets must be made of lead, lead allow or of any other ISSF approved material
- » Pellets must be spherical in shape
 - Note At USA Shooting sanctioned events, Match Directors may allow up to 1-1/8 oz loads if it is stated in their program. No national records may be set if 1-1/8 oz loads are used.

Round

In shotgun shooting the term "round" refers to a single series of 25 targets.

Targets

Targets used in the international games are not standard targets; the targets are larger in diameter (110mm vs. 108mm). The targets are also thicker and the dome is thicker because it is thrown at a higher velocity.

Position

International Trap/Enhanced Wobble Trap-Shooters have the option of mounting the shotgun on the shoulder before calling for the target.

International Skeet

Shooters must place the butt-stock of the shotgun at the waist line and cannot be moved from the position until the target appears. Normally there is a line placed upon the shooting vest where the buttstock placement should be. To obtain rules regarding placement of the gun, visit **www.issf-sports.org**.

Awards

- » International Shotgun Qualification Patch
- » For complete qualification awards information, reference page 53.

Course of Fire

| RATING | SCORE | REPETITIONS |
|----------------------|----------------------------------------------------------------------------------------|-------------|
| Pro-Marksman | 11 or better out of 25 | 2 times |
| Marksman | 14 or better out of 25 | 2 times |
| Sharpshooter | 17 or better out of 25 | 3 times |
| Expert | 20 or better out of 25 | 3 times |
| Distinguished Expert | 23 or better out of 25 targets 4 times or 88 targets in a USA Shooting Sanctioned Mate | |







MUZZLE LOADING QUALIFICATION

- » Rifle
- » Musket
- » Pistol Revolver
- » Shotgun

Guidelines

NRA Muzzle Loading Rifle, Pistol, and Shotgun Rules apply, except where specific exceptions are made. More information can be found from the National Muzzle Loading Rifle Association (NMLRA). To obtain rules, go to **www.nmlra.org**.

The NRA also has a muzzle loading DVD entitled "The Lure of Muzzleloading."

Guns and Ammunition

RIFLE

» Any safe muzzle loading rifle may be used. Flintlock rifles must use a patched round ball. Percussion rifles may use any projectile. Flintlock and percussion-type ignitions will be considered equal in stature. Any metallic sight is allowed.

MILITARY SMALL ARMS (MUSKET)

» Any safe, original or reproduction, military (as issued by the United States, Confederate States, or by a state government) rifle, musket, carbine, musketoon of .54, .58 or 69 caliber, or Brown Bess .72 may be used. The projectile can be a hollow-based, Minietype or waged bullet. Original pattern sights must be used.

PISTOL/REVOLVER

» Any safe muzzle loading pistol or cap-and-ball revolver may be used. All shooting under 50 yards must be done with one hand, using only the arm to support the firearm. Only metallic sights may be used. Open, fixed or adjustable sights are allowed. The projectile may be a round ball or a conical bullet. Two handed at 50 yards or greater are allowed.

SHOTGUN

» Any safe single- or double-barrel muzzle loading shotgun, any gauge, that uses percussion cap or flintlock ignition, may be used.

Accessories

Slings, palm supports, cross-sticks, loading tubes, shooting coats and gloves as described in the NRA Muzzle Loading Rifle, Pistol, and Shotgun Rules may be used.

Targets

- » Rifle or Pistol: B-19 25 yds. or B-17
- » Rifle or Pistol: B-6 50 & 100 yds.

Shotgun

Standard clay targets are used for shotgun.

Powder

Only black powder or BATF-approved substitute may be used.

Scoring

All ratings are 10 shot courses of fire. Due to the variations of calibers used, scoring is done relative to the center of the ball or bullet holes. The center of the shot hole must at least touch a scoring ring to count that value. There are no time limits for completing a target.

Awards

- » Muzzle Loading Qualification Patch
- » For complete qualification awards information, reference page 53.

Muzzle Loading Rifle and Musket Course

| Rating | Position/Distance | Shots | Score | Repetitions |
|----------------------|-----------------------------------------------------------------------------|---------------|-----------------|-------------|
| Pro-Marksman | Benchrest or cross-sticks/ 25 yards | Best 10 of 13 | 40 or better | 2 times |
| Marksman | Prone or Benchrest/50 yards | Best 10 of 13 | 45 or better | 2 times |
| Sharpshooter | Standing/50 yards | Best 10 of 13 | | |
| | e next two ratings must be fired as et, the entire aggregate must be ref | | he same session | . If the |
| Expert | Standing/50 yards | Best 10 of 13 | 240 or better | 2 times |
| | Cross-sticks/50 yards | Best 10 of 13 | | |
| | Standing/100 yards | Best 10 of 13 | | |
| | Prone or Benchrest/100 yards | Best 10 of 13 | | |
| Distinguished Expert | Standing/50 yards | Best 10 of 13 | 265 or better 6 | times, or |
| | Prone or Benchrest/50 yards | Best 10 of 13 | 63% in two NR | - |
| | Standing/100 yards | Best 10 of 13 | sanctioned con | npetitions |
| | Prone or Benchrest/100 yards | Best 10 of 13 | | |

Muzzle Loading Shotgun Course

| RATINGS | SCORE | REPETITIONS | SCORE | REPETITIONS |
|---------------------------------------------------------------------|-----------------------------------------------------------------------------------------|-------------|------------------------------------------------------------------------------------|--------------|
| Skeet: Course of fire, 16 target Two target at each station, sin | | | Trap: Course of fire 15 r at each station move to yards of the trap house | within eight |
| Pro-Marksman | 6 out of 16 | 2 times | 5/15 | 2 times |
| Marksman | 7 out of 16 | 2 times | 6/15 | 2 times |
| Sharpshooter | 9 out of 16 | 3 times | 8/15 | 3 times |
| Expert | 10 out of 16 | 5 times | 9/15 | 5 times |
| Distinguished Expert | 11 out of 16 6 times; or 64% in two NRA or NMLRA sanctioned competitions | | 10 out of 15, 6 times; or 64% in two NRA or NMLRA sanctioned competitions | |



MULTI-GUN QUALIFICATION

This qualification program will introduce you to the fastest growing action shooting sport in the world, 3-Gun. Utilizing modern sporting .22 rifles, .22 pistols and shotguns as well as Air Soft rifles, pistols and shotguns and centerfire firearms. You will learn how to safely fire the rifle, pistol and shotgun at multiple targets while moving through the course of fire. This qualification can also be shot by using two (2) firearms instead of three (3). The requirements in the ratings increase in stages to help new shooters develop the strength and endurance necessary to complete a full course of fire.

Guidelines

Unless otherwise stated, the following rules apply.

Rifles

Any, semi-automatic .22 rimfire rifle, centerfire rifle, or airsoft rifle.

Pistols

Any, semi-automatic .22 rimfire pistol, centerfire pistol, or airsoft pistol.

Shotgun

Any, semi-automatic or pump action, 12 gauge or 20 gauge shotgun or airsoft shotgun

Other Equipment

Magazines capable of holding not less than ten rounds.

Positions

Depending on how the course is staged, positions include: standing, kneeling and prone.

Range Layout

It is recommended on outdoor ranges that you have a backstop that is 20 feet high and a side berm on the right and left (connecting with the backstop) That is not less than 8 feet high.

For how to set your targets and range layout please reference the 3 Gun Experience Guidebook at **3ge.nra.org**.

Target and Distance

Use self-resetting targets that are made of a ballistic appropriate material and are able to move to help deflect the energy of the projectile in a safe direction. It is recommended that the rifle targets do not exceed 20 feet from where the shot is fired. The pistol and shotgun targets should not exceed 15 feet from where the shot is fired.

Shots Per Target

One shot per target. May take multiple shots at a target if it does not fall or if the target self-reacts.

Scoring

All scores are either a hit or miss and the course of fire is timed. For every missed target a 5 second penalty is added to the final time. For a target to be counted as a hit, you must visually see the target fall or move. In AirSoft only you can go off of sound.

Ratings

Ratings must be earned in sequence. The number of targets (or courses) required for a particular rating no not need to be fired consecutively or in the same session.

Awards

- » Multi-Gun Qualification Patch
- » For complete qualification awards information, reference page 53.



Multi-Gun Course of Fire

| RATING | NUMBER OF SHOTS | SCORES | REQUIRED TIME | REPETITIONS |
|----------------------|-----------------|------------------------|-----------------------------|-------------|
| Pro-Marksman | Rifle 10 shots | 10 or better out of 23 | 2 minutes or less | 2 times |
| | Pistol 10 shots | | | |
| | Shotgun 3 shots | | | |
| Marksman | Rifle 10 shots | 12 or better out of 23 | 1 minute 45 seconds or less | 2 times |
| | Pistol 10 shots | | | |
| | Shotgun 3 shots | | | |
| Sharpshooter | Rifle 10 shots | 14 or better out of 23 | 1 minute 15 seconds or less | 3 times |
| | Pistol 10 shots | | | |
| | Shotgun 3 shots | | | |
| Expert | Rifle 10 shots | 18 or better out of 23 | 55 seconds or less | 3 times |
| | Pistol 10 shots | | | |
| | Shotgun 3 shots | | | |
| Distinguished Expert | Rifle 10 shots | 21 or better out of 23 | 40 seconds or less | 4 times |
| | Pistol 10 shots | 1 | | |
| | Shotgun 3 shots | | | |

NRA JROTC QUALIFICATION COURSES — AIR RIFLE

These NRA qualification courses of fire offer JROTC cadets award incentives to develop marksmanship skills in 3-position air rifle shooting. A series of attractive awards testify to the ratings earned — the skills achieved!

Eligibility

All participants must be currently enrolled in a JROTC program.

Administration

Club/team NRA affiliation is recommended but not required for participation in the qualification shooting program. The program is administered by the JROTC instructor. The instructor ensures that program standards are followed, that the required number of targets or courses are completed, and that minimum scores are attained. Instructors should ensure that enough awards are on hand so presentations can be made as soon as a shooter achieves a rating. Shooters achieving the prestigious Distinguished Expert rating, who are individual members of the National Rifle Association are eligible to receive their awards by national recognition from NRA headquarters. To report achievement of Distinguished Expert please send in the Distinguished Expert Report Form: **mqp.nra.org**.

Rules

Individuals who are not familiar with shooting terms, targets, equipment, positions, scoring procedures, etc., should obtain a copy of the appropriate rule book for a greater understanding of the discipline before firing for qualification (See materials list). Except where specific exceptions are made, NRA Sporter or Precision Position Air Rifle Rules apply.

Air Rifles

Must meet specifications in paragraph 3.2 of the NRA Sporter Position Air Rifle Rules or paragraph 3.1 of the NRA Precision Position Air Rifle Rules apply.

Sights

Metallic only. Telescopic sights are not allowed. See Rule 3.7.1 for Sporter and Rule 3.7 for Precision.

Target and Distance

The official NRA AR-5/10 air rifle targets must be used. The air rifle courses are fired at 10 Meters (approximately 33 feet).

Scores

Scores fired to obtain one rating may not be used to earn another rating. Scores fired in practice sessions, leagues, postals, or competition may be applied to qualification ratings.

Ratings

Ratings must be earned in sequence. While developing position skills, shooters should NOT concentrate on development of just one position; they should begin to earn qualifying targets in all positions concurrently. The number of targets (or courses) required for a particular rating need not be fired consecutively or in the same session.

Position

Three shooting positions are used: prone, standing and kneeling.

Competition

Shoulder-to-shoulder competition is required to qualify for the Distinguished Expert rating. Shoulder to shoulder competition can be conducted between JROTC schools (same service or between different services) or cadets can attend a local club match or NRA sanctioned competition. (Note: postal matches do not qualify as shoulder to shoulder competition.) All NRA sanctioned competitions are listed in the monthly online publication *Shooting Sports USA*: **www.ssusa.org**

NRA Support: NRA staff is available to help you get started or answer any questions you may have. Direct calls to the NRA Qualification Coordinator at **(703) 267-1505**.



| RATINGS | POSITION | | NUMBERS OF SHOT | REQUIRED SPORTER SCORE/ POSSIBLE SCORE | REQUIRED PRECISION SCORE/POSSIBLE SCORE | REPETITIONS |
|-------------------------|----------------------------------------------------------------------------------|--------------------|------------------------|----------------------------------------------|------------------------------------------------------------|-------------|
| Pro-Marksman | Benchrest or supported p position may be used. (B and body Supports are al | oth gun | 10 (1 per bull) | 40/100 or better | 45/100 or better | 2 times |
| Marksman | 1 | Prone | 10 | 55/100 or better | 60/100 or better | 10 times |
| Sharpshooter | | Kneeling | 10 | 65/100 or better | 70/100 or better | 10 times |
| Standing Prone | | 10 | 55/100 or better | 60/100 or better | 10 times | |
| | | 10 | 70/100 or better | 75/100 or better | 10 times | |
| Expert | | All 3 positions | 10 shots each position | 219/300 or better | 234/300 or better | 5 times |
| | | | | | ns). Each course must be fin e saved from one group and | |
| Distinguished Expert | All 3 positions | | 10 shots | 240/300 or better | 255/300 or better | |
| *Must be fired in | shoulder-to-shoulder com | petition | 1 | 1 | | |

EXPLORER SERVICE HANDGUN QUALIFICATION PROGRAM

Law Enforcement Explorer Posts and their supporting agencies can benefit greatly by enrolling their Explorers in the NRA Law Enforcement Explorer Qualification Program. This program helps Explorers increase their shooting proficiency, with a handgun, while letting them set their own pace and achieve challenging but attainable scores. Performance is measured against established par scores and any explorer who meets or exceeds those scores is entitled to the corresponding recognition awards for the rating earned.

Used as a development tool for young shooters the NRA Law Enforcement Explorer Qualification Program allows them to continue in the shooting sports and prepare for national and international competitions. The benefit to the law enforcement community is that this program will assist in the development of safe shooting habits and increased proficiency of potential law enforcement officers.

Eligibility for awards is limited to cadets who are active participants of organized Law Enforcement Explorer Posts who meet all requirements of Learning for Life. Explorers who are sworn full-time or part-time police officers are NOT eligible to participate in this program.

IMPORTANT REMINDER: Law Enforcement Explorer Qualification certificates, patches, and uniform bars are only available to enrolled Posts. To enroll a Post, request the Law Enforcement Explorer application from **marksmanship@nrahq.org** then complete and return by email or mail it to:

NATIONAL RIFLE ASSOCIATION Attn: Marksmanship Coordinator 11250 Waples Mill Road, Fairfax, Virginia 22030

NOTE: The awards in this program have been approved by Learning for Life as one of the award categories under The Law Enforcement Explorer Proficiency Program.



Awards

Explorers can qualify for awards that indicate the level of skill they have achieved. This program allows for instant recognition with a patch and bars that can be worn on the Explorer's uniform. Qualification certificates suitable for framing are available for purchase from: **materials.nrahq.org**.

All awards must be ordered by a Law Enforcement Post (not individual Explorers) enrolled with the NRA.

Conditions

Explorers are required to complete an 8-hour firearm safety-training course prior to qualifying.

Firing of all qualification scores must be witnessed by the range supervisor or the officer in charge of the Law Enforcement Explorer Post. There is no limit to the number of times a shooter may attempt qualification. The scores listed in the course of fire section must be met to qualify for a rating.

Firearms

Only a law enforcement service-type handgun (revolver or semi-auto pistol) authorized for duty carry by officers of the sponsoring law enforcement agency is to be used. Revolvers must be capable of firing the standard .38 Special load. The handgun must be factory manufactured with no internal or external modifications. Grips may be changed or modified for the shooter's hand size. Any handgun with modifications that change the outward appearance from the service-type model is not allowed. Standard metallic fixed or adjustable sights may be used. Scopes, red-dot sights, and laser sights are not allowed.

Target

Standard NRA B-8 target.

Timers

When time restrictions are specified, shooters should have another individual act as timekeeper.

NRA Staff

NRA Staff is available to help Post leaders get started or answer any questions that they may have. Direct calls to the NRA Marksmanship Qualification Coordinator at **marksmanship@nrahq.org** or **(703) 267-1505**.

NRA Law Enforcement Explorer Service Handgun Qualification Course of Fire

The Law Enforcement course of fire is designed to help shooters enter local, state, and national competition. The qualification ratings earned in this program do not apply to an NRA competitions shooting "classification."

Definition of Course

- » Slow Fire 5 minutes per 5-shot string
- » Timed Fire 20 seconds per 5-shot string
- » Rapid Fire 10 seconds per 5-shot string

Aggregate Course of Fire

The aggregate is a 25-yard, 30-shot course of fire that must be fired as a complete unit in the same session in order to qualify for that rating (two strings each of Slow Fire, Timed Fire, and Rapid Fire).

| RATINGS | POSITION | SHOTS PER TARGET | YARDS | REQD SLOW FIRE/ SCORE | REPEAT TIMES | REQD TIMED FIRE/ SCORE | REPEAT TIMES | REQD RAPID Fire/Score | REPEAT TIMES |
|---------------------------|---------------|------------------------|---------------|--------------------------------|-----------------|---------------------------------|-----------------|--------------------------|-----------------|
| Pro-Marksman 2. Phases | 1. Benchrest | 5 | 5 | 25/50 (50%) | 5 | | | | |
| | 2. Benchrest | 5 | 7 | 25/50 (50%) | 5 | | | | |
| Marksman 2. Phases | 1. Standing | 5 | 7 | 30/50 (60%) | 5 | | | | |
| | 2. Standing | 5 | 7 | | | 25/50 (50%) | 5 | | |
| Sharpshooter 3. Phases | 1. Standing | 5 | 15 | 36/50 (75%) | 5 | | | | |
| | 1. Standing | 5 | 15 | | | 33/50 (65%) | 5 | | |
| | 1. Standing | 5 | 15 | | | | | 25/50 (50%) | 5 |
| Expert 3. Phases | 1. Standing | 5 | 20 | 43/50 (85%) | 5 | | | | |
| | 1. Standing | 5 | 20 | | | 37/50 (75%) | 5 | | |
| | 1. Standing | 5 | 20 | | | | | 33/50 (65%) | 5 |
| Distinguished Expert | Aggregate cou | irse of fire sł | not five time | es with a so | core of 201/3 | 300 or betto | er in each A | ggregate. | |

QUALIFICATION AWARDS

In order to simplify the process of ordering Qualification Awards, the NRA has created packets containing the skill level items for each qualification program. These packets include the specific skill level patch rocker, certificate and medal for Pro-Marksman, Marksman, Sharpshooter, Expert and Distinguished Expert. The Skill Rating Packets are used for all courses of fire. Not included in the packet are the pins and discipline patches which are ordered separately depending on the course of fire in which you are participating. If you prefer not to order the entire packet, you may also order the items contained in the Skill Rating Packets individually. See page 54 for individual item numbers.

For pricing information, or to order, visit the NRA Program Materials Center online at **materials.nrahq.org**, or call **(800) 336-7402**.

Skill Rating Packets

PRO-MARKSMAN PACKET

- » Item: EQ 20000
- » Contains one of each of the following:
 - Pro-Marksman Rocker
 - Pro-Marksman Parchment Certificate
 - Pro-Marksman Medal

MARKSMAN PACKET

- » Item: EQ 20005
- » Contains one of each of the following:
 - Marksman Rocker
- Marksman Parchment Certificate
- Marksman Medal

SHARPSHOOTER PACKET

- » Item: EQ 20015
- » Contains one of each of the following:
 - Sharpshooter Rocker
 - Sharpshooter Parchment Certificate

EXPERT PACKET

- » Item: EQ 20020
- » Contains one of each of the following:
 - Expert Rocker
 - Expert Parchment Certificate
 - Expert Medal







DISTINGUISHED EXPERT PACKET

- » Item: EQ 20025
- » Contains one of each of the following:
 - Distinguished Expert Rocker
 - Distinguished Expert Parchment Certificate
 - Distinguished Expert Medal in presentation box (medal bars that attach to Distinguished Expert Medal are sold separately)
 - Distinguished Expert Medal Bars: EQ 11400 Pistol Bar EQ 11440 Shotgun Bar EQ 11491 Rifle Bar

DISCIPLINE PATCHES

- » EQ 10440 Rifle (Smallbore)
- » EQ 10240 Rimfire Rifle
- » EQ 10442 America's Rifle Challenge
- » EQ 10245 Smallbore Rifle
- » EQ 11050 High Power Rifle
- » EQ 10430 Position Air Rifle
- » EQ 10460 Pistol (white) Conventional
- » EQ 10230 Pistol (maroon)
- » EQ 11016 NRA International Air Pistol
- » EQ 11015 NRA International Air Rifle
- » EQ 10420 BB Gun
- » EQ 11028 International Shotgun Qualification
- » EQ 11030 Shotgun
- » EQ 11060 Muzzle Loading
- » EQ 11040 Hunter Marksmanship
- » EQ 10250 Position Air Pistol
- » EQ 10462 Multi-Gun Qualification

SKILL ROCKERS

- » EQ 10470 Pro-Marksman
- » EQ 10480 Marksman
- » EQ 10500 Sharpshooter
- » EQ 10510 Expert

(Rockers are used for all courses of fire.) *Distinguished Expert rocker is available only in the packet.

ROCKERS

- » EQ 11034 Trap
- » EQ 11033 Skeet
- » EQ 11037 Sporting Clays
- » EQ 10210 Defensive Pistol I
- » EQ 10220 Defensive Pistol II

MEDALS

» EQ 10511 Pro-Marksman







- » EQ 10512 Marksman
- » EQ 10513 Sharpshooter
- » EQ 10514 Expert
- *Distinguished Expert medal is available only in the packet.

PARCHMENT CERTIFICATES

- » EQ 09552 Pro-Marksman
- » EQ 09553 Marksman
- » EQ 09556 Sharpshooter
- » EQ 09558 Expert
- *Distinguished Expert certificate is available only in the packet.

EDUCATIONAL MATERIALS AND RESOURCES

Please visit the NRA Program Materials Center for a complete list of our discipline hand books, rule books and training materials: **materials.nrahq.org**

What Can You Do Next?

If you are interested in advancing into higher levels of the shooting sports, NRA offers numerous programs that can help you develop and test your shooting skills. Some of these programs include basic firearm training, postal matches, leagues, tournaments, camps and much more.

NRA BASIC TRAINING COURSES

Another valuable resource available to you is the NRA's network of trained instructors and coaches.

All across the country, instructors provide the NRA Basic Training Courses. These courses include:

- » Basics of Pistol Shooting
- » Basics of Rifle Shooting
- » Basics of Shotgun Shooting
- » Basics of Muzzle Loading Rifle, Pistol, and Shotgun Shooting
- » Home Firearm Safety
- » Personal Protection In The Home
- » Personal Protection Outside the Home
- » Reloading

Everyone is encouraged to take an NRA Basic Training Course. After basics, NRA coaches or instructors can help you improve your shooting techniques as well as your chances for success in competitive shooting programs. To obtain a list of instructors, clinics and/or coaches in your area visit: www.nrainstructors.org.

Competitive Shooting

A good development program like qualification shooting helps the participant learn shooting skills and then introduces the shooter to other steps of development. The Distinguished Expert rating in the qualification program, for example,



encourages shooters to fire their qualifying scores in NRA sanctioned competition. Competitive shooting exposes the shooter to other developmental challenges and different shooting venues.

Rule Books

NRA's official rule books can be downloaded by visiting: competitions.nra.org/competition-resources/rule-books

NRA Postal Matches

Another shooting opportunity for skill development is the NRA Postal Program. Postal matches are local competitions fired at the shooter's home range. The scores are then mailed (hence the name) to the NRA for inclusion in the postal database for a national results bulletin which is available online. The conditions of each match are specified in the specific postal program. Currently programs are available for junior and adult shooters in conventional and center fire pistol. There are also 3- and 4-position smallbore rifle programs as well as air rifle programs which are open to everyone; membership in the NRA is not required. NRA offers postal matches specifically designed for various organizations to include: JROTC, VFW, 4-H, Boy Scouts of America, BSA Venturing and the Royal Rangers. For more information visit: competitions.nra.org

NRA PROGRAMS AND OPPORTUNITIES

Become an NRA Certified

Instructor or Coach

NRA offers training and certification for people to become firearm instructors and coaches. For people with a knowledge of firearms and a desire to share that knowledge with their community, NRA offers a variety of instructor certifications and three levels of coach training.

NRA Instructors are trained to conduct NRA Basic Firearm Training Courses, using the NRA's comprehensive outlines and lesson plans, student handbooks, and more. Qualified people who complete the instructor training program are certified to teach one or more of the following courses:

- » Basic Pistol Shooting
- » Basic Rifle Shooting
- » Basic Shotgun Shooting
- » Basic Muzzle Loading Pistol Shooting
- » Basic Muzzle Loading Rifle Shooting
- » Basic Muzzle Loading Shotgun Shooting
- » Personal Protection In The Home
- » Personal Protection Outside The Home
- » Home Firearm Safety
- » Metallic Cartridge Reloading
- » Shotgun Shell Reloading
- » Range Safety Officer

To find an Instructor class in your area please visit: www.nrainstructors.org

Coach Education Program

The Coach Education Program provides the tools and techniques to prepare people for successful competitive shooting. Through coach schools, clinics, conferences and camps, participants learn the most current techniques, coaching philosophy and methodology to train and coach shooters in competition. The program, administered by the



NRA, is a cooperative effort between the NRA, USA Shooting (USAS), the Civilian Marksmanship Program (CMP), the Amateur Trapshooting Association (ATA), the National Skeet Shooting Association (NSSA), and the National Sporting Clays Association (NSCA).

To find a coach school in your area visit: www.nrainstructors.org

NRA Day

NRA Day is designed to provide adults, youth, families, competitors, hunters—literally everyone—the opportunity to experience, share, and enjoy the shooting sports.

BASIC GOALS OF THE PROGRAM INCLUDE:

- » To provide a safe and structured hands-on learning environment under the supervision of instructors, coaches and trained volunteers
- » To promote the shooting sports as a fun and positive activity to be enjoyed by everyone
- » To provide an avenue to introduce people to the shooting sports and presenting future opportunities to retain new shooters
- » The benefits to hosting a NRA Day event at your facility are limitless! These are just a few reasons why hundreds of clubs and ranges choose to host events each year:
- » The rewarding experience of introducing people to the shooting sports
- » Retention of new and experienced shooters through your facility's programs
- » Promoting the benefits of NRA programs and membership
- » Materials, funding, and support from the NRA
- » The chance to promote your club/range to the community

With the help of the NRA, planning and holding a NRA Day event is simple. Customize the event to allow focus on your facility's strengths and provide activities of your choosing.

For information on NRA Day, go to **nraday.nra.org/web/default.aspx** or contact the NRA at **nraday@nrahq.org**.

NRA Outstanding

Achievement Youth Award

- » \$5,000
- » \$3,000
- » **\$2,000**

The NRA Outstanding Achievement Youth Award (OAYA) recognizes juniors and young adults who take an active part in the shooting sports through individual participation and educational pursuits. By meeting the requirements to be eligible for the award, youth gain a greater sense of responsibility and an appreciation for the variety of shooting sports opportunities available.

Shooting sports enthusiasts through the year of their 21st birthday are eligible to receive the award once they have completed the six core requirements and a minimum of five elective requirements. One core requirement is participating in the NRA Marksmanship Qualification Program by earning a rating in one discipline. One of the elective requirements can be met by earning an additional rating in the NRA Marksmanship Qualification Program.

For more information, requirements, and a copy of the application visit **awards.nra.org** or call **(703) 267-1505**.







NRA National Intermediate Junior Smallbore Camp

Junior shooters who want to learn more about smallbore rifle competitive shooting can apply to attend the NRA National Intermediate Junior Smallbore Rifle Camp. The camp is held annually in July before the start of the NRA Smallbore National Matches. The NRA National Intermediate Junior Smallbore Camp is open to junior shooters who are of high school age, have competitive shooting experience, and who possess an NRA classification. Camp registration is open on a first-come, first-serve basis. The skills taught are designed to help develop a junior shooter to the advanced level and are taught by NRA Certified Smallbore Coaches and College Coaches. Applications are limited.

Contact the NRA Smallbore Rifle Department for more information: smallborerifle@nrahq.org, or look for the camp application here: competitions.nra.org/competitions/ nra-national-matches/

Youth Hunter Education Challenge



The Youth Hunter Education Challenge (YHEC) program promotes the further development of the basic hunting skills introduced in state and provincial hunter education programs. NRA's Youth Hunter Education Challenge (YHEC) provides a fun environment for kids 18 and under to improve their hunting,

marksmanship and safety skills. Through its simulated hunting situations, live fire exercises, educational and responsibility events, YHEC helps build upon skills learned in basic hunter education courses and encourages safer, lifelong hunting habits.

From rifle, bow and muzzleloader shooting at lifesized targets, to wildlife identification, map and compass orienteering and more, YHEC participants can get hands-on training in eight skill areas, giving them expertise in all methods of take and all types of game.

For more information, call NRA's Hunter Services at (703) 267-1523 or visit online at **yhec.nra.org**.

NRA Membership

Adults and youths can become individual members of the NRA. Adult members receive their choice of NRA monthly publications: *American Rifleman, American Hunter, America's* 1st *Freedom, Shooting Illustrated, or Shooting Sports USA*. Youth members (18 and under) receive the NRA online magazine for juniors, NRA Family. To join NRA or for additional information regarding benefits, visit us online at **joinnra.nra.org/ join/Junior.aspx**

NRA Clubs & Associations

NRA has affiliated clubs all across the country. This network of clubs offers a variety of sporting opportunities. Any group that conducts a program with firearm safety and shooting sports activities can affiliate with the NRA. NRA clubs include hunting and sporting



clubs, shooting teams, 4-H clubs, Boy Scout troops, JROTC, Royal Rangers, the National High School Rodeo Association, FFA and DeMolay chapters, VFW and American Legion posts, and collegiate clubs.

For more information on affiliation benefits or to find an NRA club in your area, call **(800) NRA-CLUB**, or visit online at **www.nrahq.org**.

Friends of NRA



Need funding to help start your NRA Marksmanship Qualification Program? The NRA Foundation's Friends of NRA Grant Program can

help you obtain the funds necessary to get a program started or enhance an existing one. The monies raised by each state's Friends of NRA program are used to support qualified educational and developmental programs. You may apply for a grant through your state's Friends of NRA StateFund Committee. Each state establishes a committee, led by the state NRA Field Representative, which reviews grant applications and recommends awards. Since each state has its own committee deadlines and meeting dates, it is essential that you contact your state NRA Field Representative to inquire about submission deadlines and other requirements.

For your convenience, grant applications may be completed online at

www.nrafoundation.org/grants/statefund.asp, where you will also find your state NRA Field Representative's contact information for assistance with Friends of NRA Grants.

Ensuring The Future

Now more than ever, the demand for youth programs is growing at an unprecedented rate. The NRA Foundation is meeting this challenge by providing millions of dollars to fund these vital programs. To assure that this growth is sustained, the foundation is actively building a permanent endowment fund to ensure financial support for the future. To date, The NRA Foundation has funded thousands of grants totaling more than \$60 million, with youth programs in particular receiving more than half of all grant dollars awarded. With so many extraordinary programs developed specifically for youth, the opportunities for investment are numerous.

NRA youth programs that receive endowment funding include:

- » NRA Day Program
- » NRA Marksmanship Qualification Program
- » NRA Youth Hunter Education Challenge
- » NRA Youth Education Summit
- » NRA Training Programs

If these and other youth programs could be funded entirely through endowment income, the future of the shooting sports would be secure for generations. No other organization in the country can make this kind of commitment to the future of hunting and the shooting sports, yet there is still a long way to go before our funding needs are met. It is our hope to secure the funding necessary to endow these programs for years to come. The NRA Foundation takes pride in investing in the future of our precious firearm heritage, and we hope that those who embrace these American ideals will join us as we strive to leave a legacy of tradition and freedom for our children

For more information, please contact The NRA Foundation, at **(800) 423-6894**, or visit our website at **www.nrafoundation.org**.

| Н | N PROGRAM |
|---------------|--------------------|
| Т S | UALIFICATIO |
| П И П | SMANSHIP 0 |
| <u>О</u> С | NRA MAR |

Gauge or Caliber NRA Member Number

| SKILL RATING | - | 2 | e | 4 | വ | 9 | 7 | ω | 6 | 10 |
|----------------------|-------|-------|-------|-------|-------|-------|-------|-------|-------|-------|
| | SCORE |
| | DATE |
| Pro-Marksman | | | | | | | | | | |
| | | | | | | | | | | |
| Marksman | | | | | | | | | | |
| | | | | | | | | | | |
| Sharpshooter | | | | | | | | | | |
| | | | | | | | | | | |
| Expert | | | | | | | | | | |
| | | | | | | | | | | |
| Distinguished Expert | | | | | | | | | | |
| | | | | | | | | | | |

This may be copied and/or duplicated.



